

TRI MO TRIMO D.O.O.
PRIJATELJEVA CESTA 12
8210 TREBNJE I SLOVENIJA

T: +386 (0)7 34 60 200

F: +386 (0)7 34 60 127

E: TRIMO@TRIMO-GROUP.COM

W: WWW.TRIMO-GROUP.COM

Trimo Group holds full copyrights on the information and details provided on this media, therefore any unauthorized reproduction and distribution is strictly prohibited. Professional care has been taken to ensure that information/details are accurate, correct, complete and not misleading. However, Trimo (including its subsidiaries) does not accept responsibility or liability for errors or information which is found to be misleading. Information/details on this media are for general purposes only. Use of it is on your own initiative and responsibility for compliance with local laws is yours. Any deviations in details and project solutions are user responsibility. In no event, will Trimo be liable for any loss or damage including without limitation, indirect or consequential loss or damage, or any loss or damage whatsoever arising from loss profits arising out of or in connection with, the use of this media. All information issued by Trimo Group is subject to continuous development and information/details contained on this media are current at date of issue. It is user's responsibility to obtain most up-to-date information from Trimo when information/details are used for project.

The last version of the document is available on www.trimo-group.com. Latest version of published document in English language prevails over other translated language documents

For information about the delivery of panels see Trimo's General conditions. https://trimo-group.com/en/trimo/general-conditions-of-sales

ARCHITECTURAL DETAILS
INSULATED FACADE SYSTEM
TRIMOTERM FTV

DETAIL: TE-H-00.01

HORIZONTAL INSTALLATION

ATION

TRIMOTERM

FUNCTION

○ FIRE - fire-resistant system

○ FOOGIENE - food & hygiene system

○ BASE - backing-wall system

APPLICATION

O Flat Roof

● External Facade + External Soffit

O Internal Wall + Internal Ceiling

O Pitched Roof



FTV

CAD download centre

BIM download centre

TE-H-01 JOINT

TE-H-02 BASE

TE-H-03 PARAPET

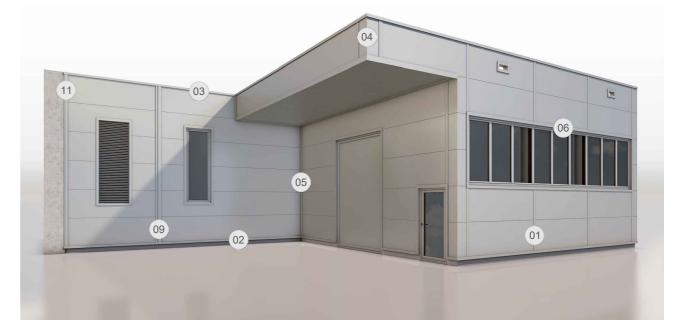
TE-H-04 EXTERNAL CORNER

TE-H-05 INTERNAL CORNER

TE-H-06 WINDOW

TE-H-09 DILATATION

TE-H-11 OTHER SYSTEM CONNECTION



DETAIL: TE-H-01.01

HORIZONTAL INSTALLATION

TRIMOTERM

FUNCTION

O FIRE - fire-resistant system

O FOOGIENE - food & hygiene system

O BASE - backing-wall system

APPLICATION

External Facade + External Soffit

O Internal Wall

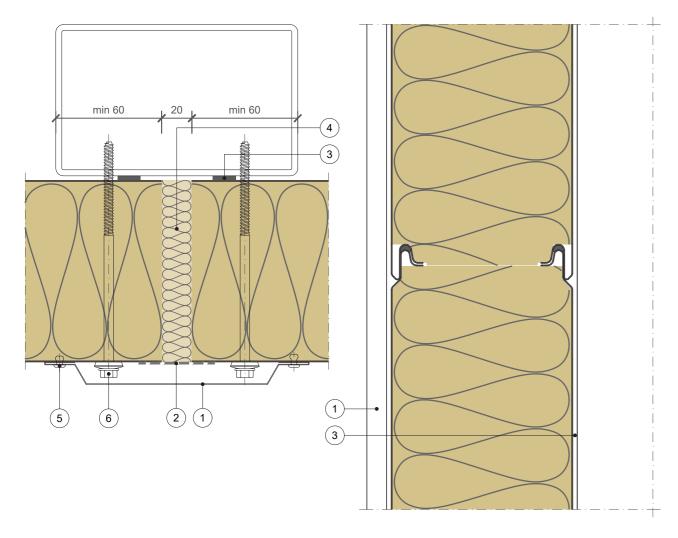
+ Internal Ceiling

O Flat Roof

O Pitched Roof

HORIZONTAL CUT

VERTICAL CUT



POS.	ELEMENTS	SCALE: M 1:2.5
1	Joint flashing	
2	Butyl tape on the aluminium foil	
3	Self adhesive sealing tape PE	
4	Thermal insulation	
5	Blind rivet	
6	Fixing screw	

TRIMOTERM

HORIZONTAL INSTALLATION

TRIMOTERM

FUNCTION

O FIRE - fire-resistant system

O FOOGIENE - food & hygiene system

O BASE - backing-wall system

APPLICATION

O Flat Roof

 External Facade + External Soffit

DETAIL: TE-H-01.01

+ Internal Ceiling O Internal Wall

O Pitched Roof

DETAIL VIEW

FTV



CLOSE VIEW

ADVANTAGES

Fire safety

Span distance

Fast installation


Tolerances flexibility

Prefabrication

Simplicity

JOINT

BIM support



HORIZONTAL CUT

TRIMOTERM FTV

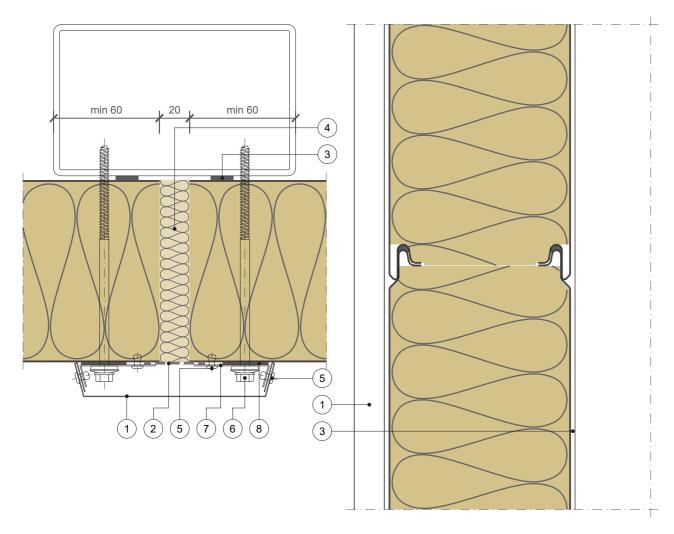
FUNCTION

- FIRE fire-resistant system
- FOOGIENE food & hygiene system
- O BASE backing-wall system

APPLICATION

- External Facade
 - acade + External Soffit
- O Internal Wall
- + Internal Ceiling
- O Flat Roof
- O Pitched Roof

VERTICAL CUT



POS.	ELEMENTS	SCALE: M 1:2.5
1	Joint flashing	
2	Butyl tape on the aluminium foil	
3	Self adhesive sealing tape PE	
4	Thermal insulation	
5	Blind rivet	
6	Fixing screw	
7	Flashing support	
8	Self adhesive sealing tape EPDM	

HORIZONTAL INSTALLATION

TRIMOTERM

FUNCTION

O FIRE - fire-resistant system

○ FOOGIENE - food & hygiene system

O BASE - backing-wall system

APPLICATION

O Flat Roof

O Internal Wall

- External Facade + External Soffit
 - + Internal Ceiling
 - 0 8:1 1 18
 - O Pitched Roof

DETAIL VIEW

FTV



CLOSE VIEW

ADVANTAGES

rile Salety
Span distance

- Tolerances flexibility
- Prefabrication
- Simplicity
- BIM support



JOINT

TRIMOTERM

FUNCTION

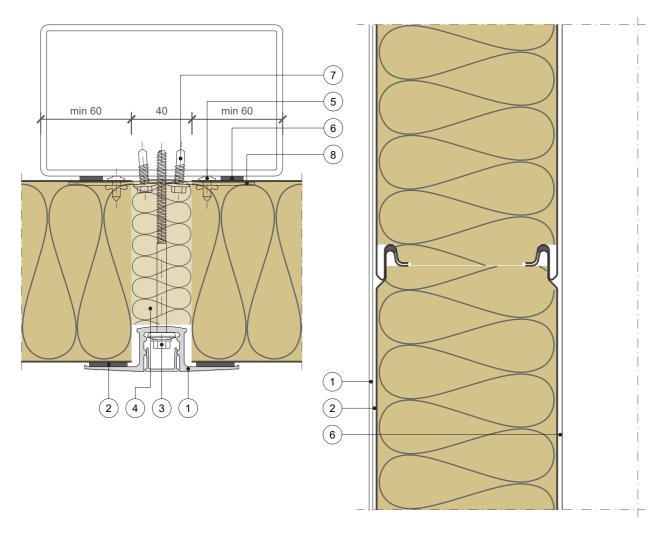
- O FIRE fire-resistant system
- O FOOGIENE food & hygiene system
- O BASE backing-wall system

APPLICATION

- External Facade
 - + External Soffit
- O Internal Wall
- + Internal Ceiling
- O Flat Roof
- O Pitched Roof

HORIZONTAL CUT

VERTICAL CUT



POS.	ELEMENTS	SCALE: M 1:2.5
1	HF102 aluminium fixing profile	
2	Self adhesive sealing tape EPDM	
3	Fixing screw	
4	Thermal insulation	
5	Bulb tite rivet	
6	Self adhesive sealing tape PE	
7	Fixing screw	
8	Fixing element	

Trimo Group holds full copyrights on the information and details provided on this media, therefore any unauthorized reproduction and distribution is strictly prohibited.

TRIMOTERM

HORIZONTAL INSTALLATION

TRIMOTERM

FUNCTION

- O FIRE fire-resistant system
- O FOOGIENE food & hygiene system
- O BASE backing-wall system

APPLICATION

O Flat Roof


External Facade

O Internal Wall

- + External Soffit
- + Internal Ceiling
- O Pitched Roof


DETAIL VIEW

FTV



CLOSE VIEW

- Fast installation
- Prefabrication
- Simplicity
- Flush design
- BIM support



TRIMOTERM FTV

FUNCTION

- FIRE fire-resistant system
- FOOGIENE food & hygiene system
- O BASE backing-wall system

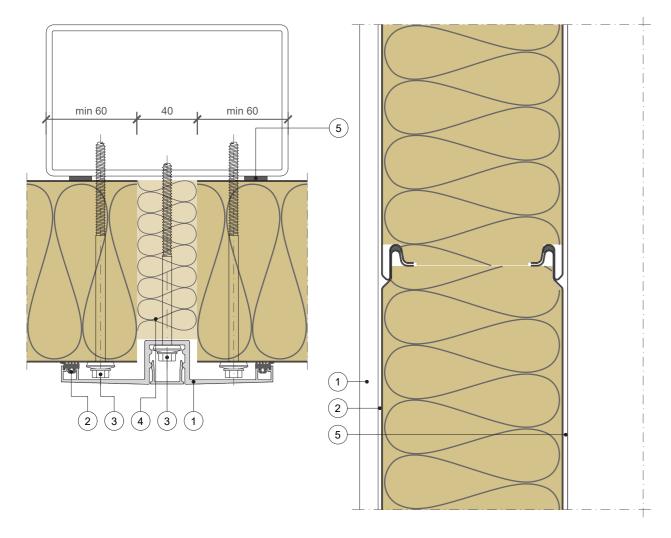
APPLICATION

- External Facade + External Soffit
- O Internal Wall
- + Internal Ceiling
- O Flat Roof
- O Pitched Roof

O Pitched

HORIZONTAL CUT

VERTICAL CUT



POS.	ELEMENTS	SCALE: M 1:2.5
1	HF140 aluminium fixing profile	
2	EPDM gasket	
3	Fixing screw	
4	Thermal insulation	
5	Self adhesive sealing tape PE	

Trimo Group holds full copyrights on the information and details provided on this media, therefore any unauthorized reproduction and distribution is strictly prohibited.

HORIZONTAL INSTALLATION

TRIMOTERM

TRIMOTERM

FUNCTION

O FIRE - fire-resistant system

○ FOOGIENE - food & hygiene system

O BASE - backing-wall system


APPLICATION

O Flat Roof

- External Facade + External Soffit
- O Internal Wall + Internal Ceiling
 - O Pitched Roof

DETAIL VIEW

FTV



CLOSE VIEW

ADVANTAGES

•	Fire safety
•	Span distance

- Fast installationPrefabrication
- Simplicity
- BIM support



JOINT

Trimo Group holds full copyrights on the information and details provided on this media, therefore any unauthorized reproduction and distribution is strictly prohibited.

TRIMOTERM

FUNCTION

- O FIRE fire-resistant system
- O FOOGIENE food & hygiene system
- O BASE backing-wall system

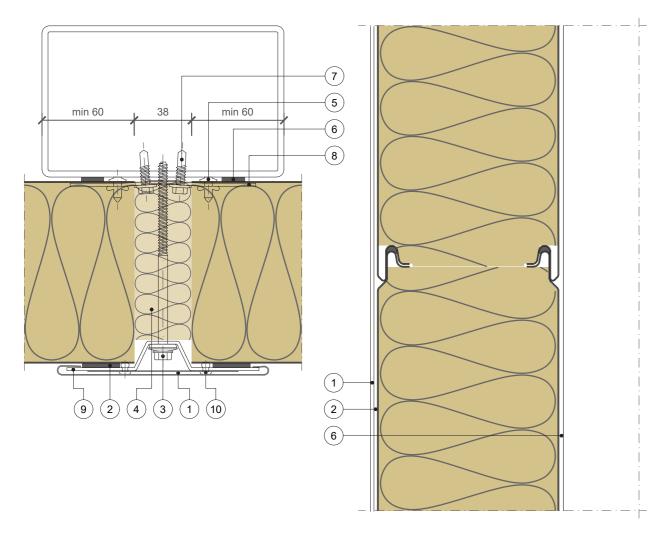
APPLICATION

- External Facade + External Soffit
- O Internal Wall
- + Internal Ceiling
- O Flat Roof

VERTICAL CUT

O Pitched Roof

HORIZONTAL CUT



POS.	ELEMENTS	SCALE: M 1:2.5
1	Joint flashing	
2	Self adhesive sealing tape EPDM	
3	Fixing screw	
4	Thermal insulation	
5	Bulb tite rivet	
6	Self adhesive sealing tape PE	
7	Fixing screw	
8	Fixing element	
9	Fixing profile	
10	Blind rivet	

Trimo Group holds full copyrights on the information and details provided on this media, therefore any unauthorized reproduction and distribution is strictly prohibited.

HORIZONTAL INSTALLATION

FUNCTION

O FIRE - fire-resistant system

O BASE - backing-wall system

O FOOGIENE - food & hygiene system

+ External Soffit + Internal Ceiling

O Internal Wall O Flat Roof


APPLICATION

External Facade

O Pitched Roof

TRIMOTERM FTV


DETAIL VIEW



CLOSE VIEW

ADVANTAGES

- Flush design
- BIM support



Prefabrication Simplicity

JOINT

Trimo Group holds full copyrights on the information and details provided on this media, therefore any unauthorized reproduction and distribution is strictly prohibited.

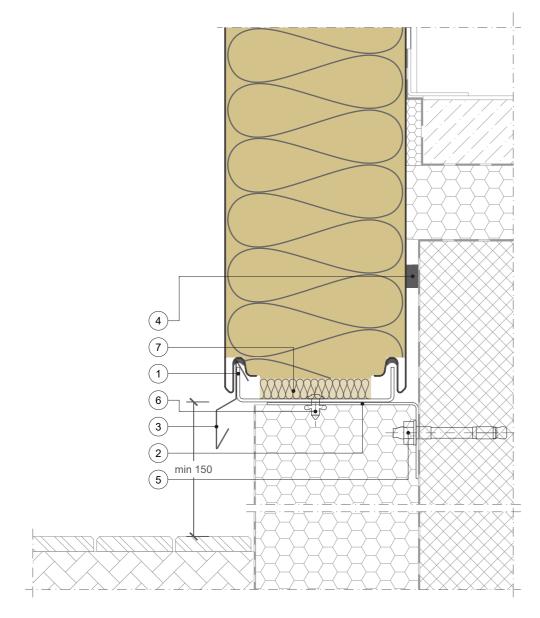
FUNCTION

- O FIRE fire-resistant system
- O FOOGIENE food & hygiene system
- O BASE backing-wall system

APPLICATION

- External Facade + External Soffit
- O Internal Wall
- + Internal Ceiling
- O Flat Roof
- O Pitched Roof

VERTICAL CUT



POS.	ELEMENTS	SCALE: M 1:2.5
1	Panel support profile	
2	Support profile	
3	Drip flashing	
4	Self adhesive pre compressed sealing tape	
5	Anchor bolt	
6	Bulb tite rivet	
7	Thermal insulation	

TRIMOTERM

HORIZONTAL INSTALLATION

TRIMOTERM

FUNCTION

- O FIRE fire-resistant system
- O FOOGIENE food & hygiene system
- O BASE backing-wall system

APPLICATION

O Flat Roof

O Internal Wall


External Facade + External Soffit

DETAIL: TE-H-02.01

- + Internal Ceiling
- O Pitched Roof

DETAIL VIEW


FTV



CLOSE VIEW

ADVANTAGES

- Fire safety
- Fast installation
- Tolerances flexibility
- Prefabrication Simplicity
- Flush design



BIM support

BASE

TRIMOTERM FTV

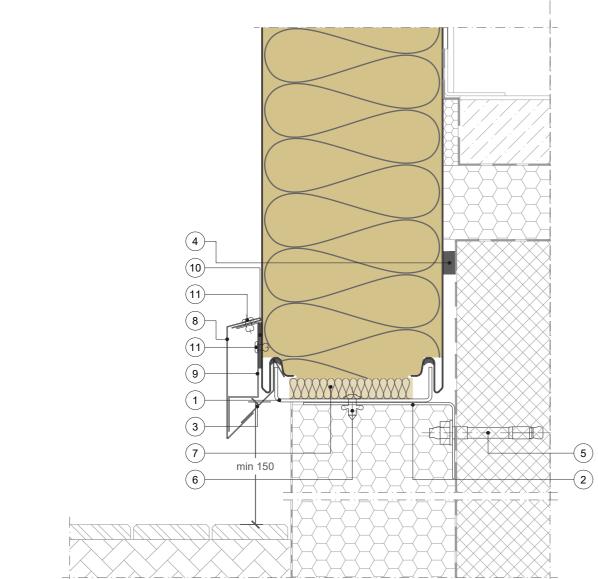
FUNCTION

- O FIRE fire-resistant system
- O FOOGIENE food & hygiene system
- O BASE backing-wall system

APPLICATION

- External Facade
 - + External Soffit
- O Internal Wall
- + Internal Ceiling
- O Flat Roof
- O Pitched Roof

VERTICAL CUT



POS.	ELEMENTS	SCALE: M 1:2.5
1	Panel support profile	
2	Support profile	
3	Drip flashing	
4	Self adhesive pre compressed sealing tape	
5	Anchor bolt	
6	Bulb tite rivet	
7	Thermal insulation	
8	Drip flashing mask	
9	Drip flashing mask support	
10	Self adhesive sealing tape EPDM	
11	Blind rivet	

Trimo Group holds full copyrights on the information and details provided on this media, therefore any unauthorized reproduction and distribution is strictly prohibited.

HORIZONTAL INSTALLATION

TRIMOTERM

TRIMOTERM

FUNCTION

- O FIRE fire-resistant system
- O FOOGIENE food & hygiene system
- O BASE backing-wall system

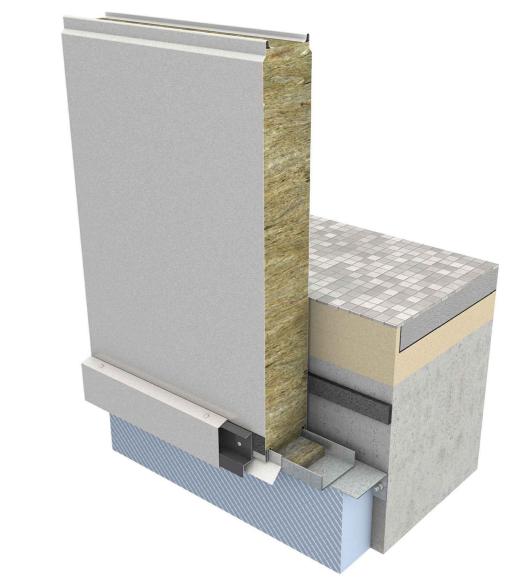
APPLICATION

O Flat Roof

- External Facade + External Soffit
- + Internal Ceiling O Internal Wall
 - O Pitched Roof

DETAIL VIEW


FTV



CLOSE VIEW

ADVANTAGES

- Fire safety
- Tolerances flexibility
- Prefabrication
- Simplicity
- BIM support



BASE

TRIMOTERM FTV

FUNCTION

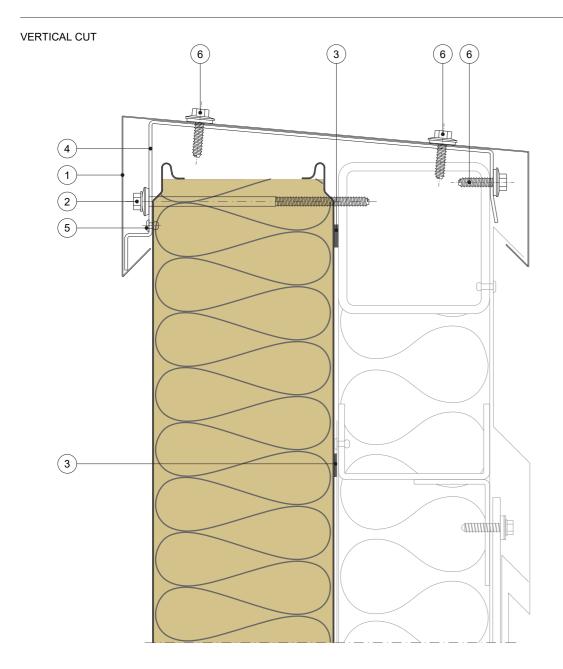
- O FIRE fire-resistant system
- FOOGIENE food & hygiene system
- O BASE backing-wall system

APPLICATION

- External Facade
 - nal Facade + External Soffit
- O Internal Wall
- O Pitched Roof

+ Internal Ceiling

O Flat Roof



POS.	ELEMENT	SCALE: M 1:2.5
1	Parapet cap	
2	Fixing screw	
3	Self adhesive sealing tape PE	
4	Parapet cap support profile	
5	Blind rivet	
6	Fixing screw	

HORIZONTAL INSTALLATION

TRIMOTERM

FUNCTION

- O FIRE fire-resistant system
- O FOOGIENE food & hygiene system
- O BASE backing-wall system

APPLICATION


O Flat Roof

O Internal Wall

- External Facade + External Soffit
 - + Internal Ceiling
 - O Pitched Roof

DETAIL VIEW

FTV



CLOSE VIEW

- Fire safety
- Tolerances flexibility
- Prefabrication
- Simplicity
- BIM support



TRIMOTERM FTV

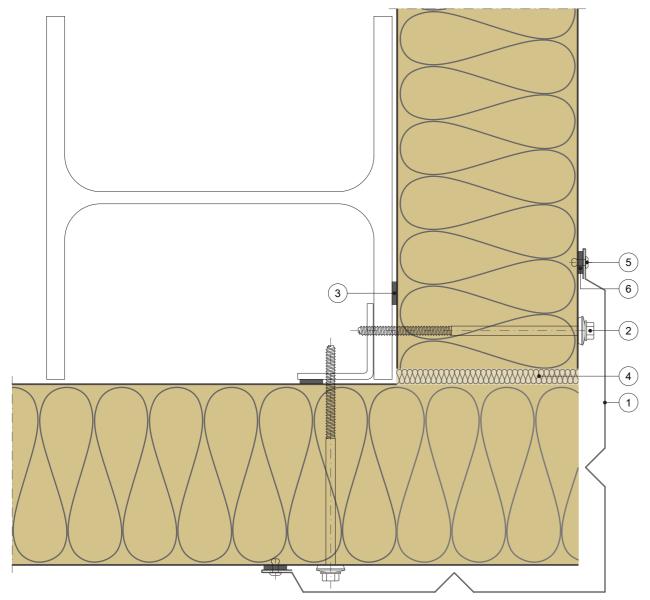
FUNCTION

- O FIRE fire-resistant system
- O FOOGIENE food & hygiene system
- O BASE backing-wall system

APPLICATION

- External Facade + External Soffit
- O Internal Wall
- + Internal Ceiling
- O Flat Roof
- O Pitched Roof

HORIZONTAL CUT



ELEMENTS	
Corner flashing	SCALE: M 1:2.5
Fixing screw	
Self adhesive sealing tape PE	
Thermal insulation	
Blind rivet	
Self adhesive sealing tape EPDM	
	Corner flashing Fixing screw Self adhesive sealing tape PE Thermal insulation Blind rivet

Trimo Group holds full copyrights on the information and details provided on this media, therefore any unauthorized reproduction and distribution is strictly prohibited.

TRIMOTERM

HORIZONTAL INSTALLATION

TRIMOTERM

O FIRE - fire-resistant system

FUNCTION

- O FOOGIENE food & hygiene system
- O BASE backing-wall system

APPLICATION

External Facade


O Internal Wall

O Flat Roof

- + External Soffit + Internal Ceiling
- O Pitched Roof

DETAIL VIEW


FTV



CLOSE VIEW

•	Fire safety
•	Fast installation

- Tolerances flexibility
- Prefabrication
- Simplicity
- BIM support



TRIMOTERM FTV

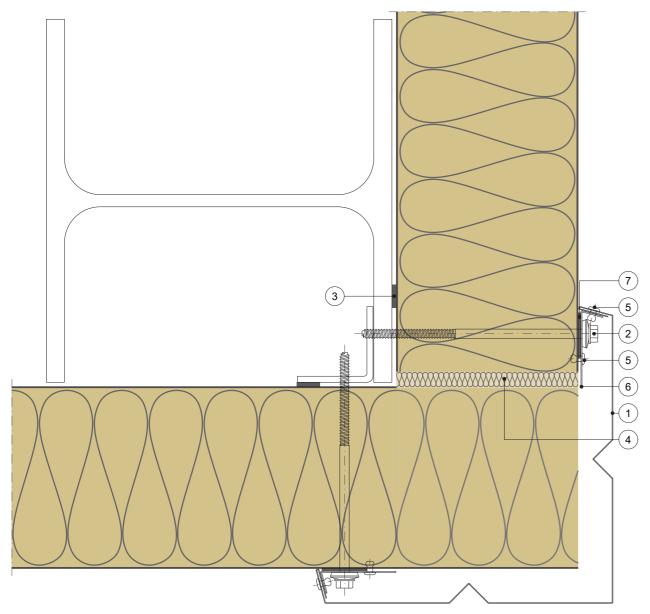
FUNCTION

- O FIRE fire-resistant system
- O FOOGIENE food & hygiene system
- O BASE backing-wall system

APPLICATION

- External Facade + External Soffit
- O Internal Wall
- + Internal Ceiling
- O Flat Roof
- O Pitched Roof

HORIZONTAL CUT



POS.	ELEMENTS	SCALE: M 1:2.5
1	Corner flashing	
2	Fixing screw	
3	Self adhesive sealing tape PE	
4	Thermal insulation	
5	Blind rivet	
6	Flashing support	
7	Self adhesive sealing tape EPDM	

Trimo Group holds full copyrights on the information and details provided on this media, therefore any unauthorized reproduction and distribution is strictly prohibited.

HORIZONTAL INSTALLATION

TRIMOTERM

TRIMOTERM

FUNCTION

O FIRE - fire-resistant system

O FOOGIENE - food & hygiene system

O BASE - backing-wall system

APPLICATION

O Flat Roof

- External Facade O Internal Wall
- + External Soffit
- + Internal Ceiling
- O Pitched Roof

DETAIL VIEW

FTV



CLOSE VIEW

- Fire safety
- Tolerances flexibility
- Prefabrication
- Simplicity
- BIM support



TRIMOTERM FTV

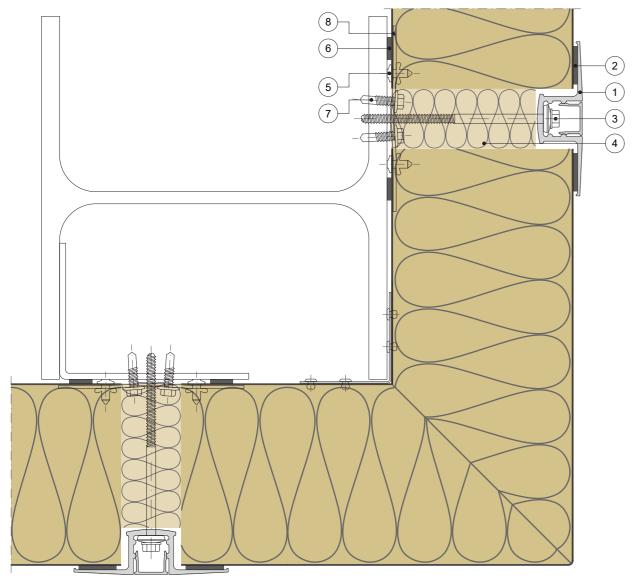
FUNCTION

- O FIRE fire-resistant system
- O FOOGIENE food & hygiene system
- O BASE backing-wall system

APPLICATION

- External Facade + External Soffit
- O Internal Wall
- + Internal Ceiling
- O Flat Roof
- O Pitched Roof

HORIZONTAL CUT



POS.	ELEMENTS	SCALE: M 1:2.5
1	HF102 aluminium fixing profile	
2	Self adhesive sealing tape EPDM	
3	Fixing screw	
4	Thermal insulation	
5	Bulb tite rivet	
6	Self adhesive sealing tape PE	
7	Fixing screw	
8	Fixing element	

Trimo Group holds full copyrights on the information and details provided on this media, therefore any unauthorized reproduction and distribution is strictly prohibited.

HORIZONTAL INSTALLATION **FUNCTION**

TRIMOTERM

TRIMOTERM

O FIRE - fire-resistant system

O FOOGIENE - food & hygiene system O BASE - backing-wall system

O Flat Roof

APPLICATION

- External Facade + External Soffit
- + Internal Ceiling O Internal Wall
 - O Pitched Roof

DETAIL VIEW

FTV



CLOSE VIEW

|--|

- Tolerances flexibility
- Prefabrication
- Simplicity
- Flush design
- BIM support



TRIMOTERM

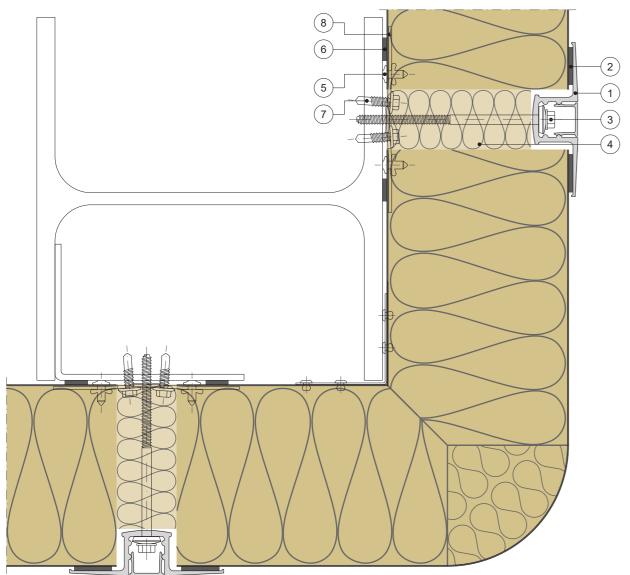
FUNCTION

- O FIRE fire-resistant system
- O FOOGIENE food & hygiene system
- O BASE backing-wall system

APPLICATION

- External Facade + External Soffit
- O Internal Wall
- + Internal Ceiling O Pitched Roof
- O Flat Roof

HORIZONTAL CUT



NOTE

Rounded corner can be produced only when the outside steel sheet profile is microlined.

POS.	ELEMENTS	SCALE: M 1:2.5
1	HF102 aluminium fixing profile	
2	Self adhesive sealing tape EPDM	
3	Fixing screw	
4	Thermal insulation	
5	Bulb tite rivet	
6	Self adhesive sealing tape PE	
7	Fixing screw	
8	Fixing element	

HORIZONTAL INSTALLATION

TRIMOTERM

TRIMOTERM

FUNCTION

- O FIRE fire-resistant system
- O FOOGIENE food & hygiene system
- O BASE backing-wall system

APPLICATION


O Flat Roof

O Internal Wall

- External Facade + External Soffit
 - + Internal Ceiling
 - O Pitched Roof

DETAIL VIEW

FTV




CLOSE VIEW

ADVANTAGES

Fast	t insta	llation	

EXTERNAL CORNER

- Tolerances flexibility
- Prefabrication
- Simplicity
- Flush design
- BIM support



TRIMOTERM FTV

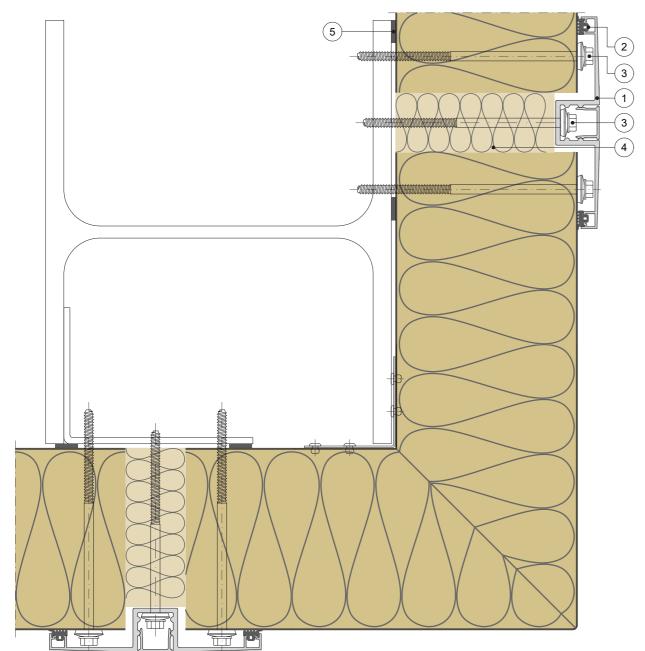
FUNCTION

- O FIRE fire-resistant system
- O FOOGIENE food & hygiene system
- O BASE backing-wall system

APPLICATION

- External Facade
- O Internal Wall
- + External Soffit
 + Internal Ceiling
- O Flat Roof
- O Pitched Roof

HORIZONTAL CUT



POS.	ELEMENTS	SCALE: M 1:2.5
1	HF140 aluminium fixing profile	
2	EPDM gasket	
3	Fixing screw	
4	Thermal insulation	
5	Self adhesive sealing tape PE	

Trimo Group holds full copyrights on the information and details provided on this media, therefore any unauthorized reproduction and distribution is strictly prohibited.

HORIZONTAL INSTALLATION

TRIMOTERM

FUNCTION

O FIRE - fire-resistant system

○ FOOGIENE - food & hygiene system

O BASE - backing-wall system

APPLICATION

O Flat Roof

O Internal Wall

- External Facade
 - + External Soffit+ Internal Ceiling
 - ,
 - O Pitched Roof

DETAIL VIEW

FTV



CLOSE VIEW

ADVANTAGES

- Fire safety
- Fast installation
- Prefabrication
- Simplicity
- BIM support



EXTERNAL CORNER

TRIMOTERM

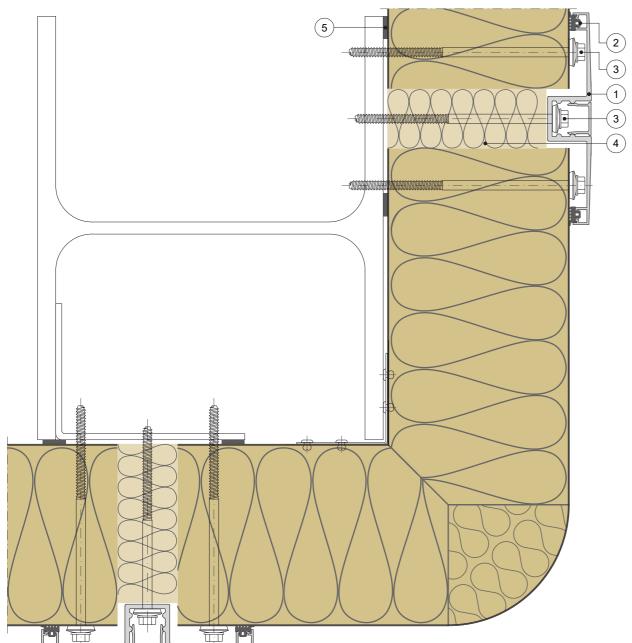
FUNCTION

- O FIRE fire-resistant system
- O FOOGIENE food & hygiene system
- O BASE backing-wall system

APPLICATION

- External Facade + External Soffit
- O Internal Wall
- + Internal Ceiling
- O Flat Roof
- O Pitched Roof

HORIZONTAL CUT



Rounded corner can be produced only when the outside steel sheet profile is microlined.

POS.	ELEMENTS	SCALE: M 1:2.5
1	HF140 aluminium fixing profile	
2	EPDM gasket	
3	Fixing screw	
4	Thermal insulation	
5	Self adhesive sealing tape PE	

Trimo Group holds full copyrights on the information and details provided on this media, therefore any unauthorized reproduction and distribution is strictly prohibited.

HORIZONTAL INSTALLATION

TRIMOTERM

TRIMOTERM

FUNCTION

O FIRE - fire-resistant system

O FOOGIENE - food & hygiene system

O BASE - backing-wall system

APPLICATION

O Flat Roof

- External Facade + External Soffit
- + Internal Ceiling O Internal Wall
 - O Pitched Roof

DETAIL VIEW

FTV




CLOSE VIEW

ADVANTAGES

•	Fire	safetv
•	1 11 0	Jaicty

Fast installation

- Prefabrication
- Simplicity
- BIM support



TRIMOTERM FTV

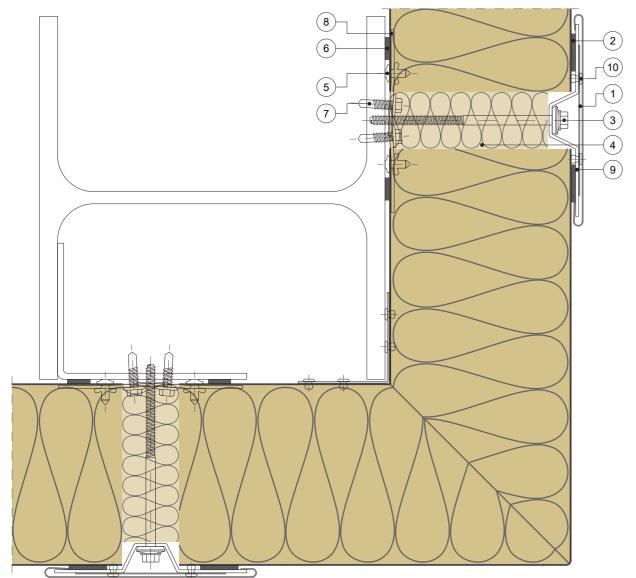
FUNCTION

- O FIRE fire-resistant system
- O FOOGIENE food & hygiene system
- O BASE backing-wall system

APPLICATION

- External Facade + External Soffit
- O Internal Wall
- + Internal Ceiling
- O Flat Roof
- O Pitched Roof

HORIZONTAL CUT



POS.	ELEMENTS	SCALE: M 1:2.5
1	Joint flashing	
2	Self adhesive sealing tape EPDM	
3	Fixing screw	
4	Thermal insulation	
5	Bulb tite rivet	
6	Self adhesive sealing tape PE	
7	Fixing screw	
8	Fixing element	
9	Fixing profile	
10	Blind rivet	

EXTERNAL CORNER

Trimo Group holds full copyrights on the information and details provided on this media, therefore any unauthorized reproduction and distribution is strictly prohibited.

HORIZONTAL INSTALLATION

TRIMOTERM

TRIMOTERM

FUNCTION

O FIRE - fire-resistant system

O FOOGIENE - food & hygiene system

O BASE - backing-wall system

APPLICATION

External Facade

O Internal Wall

O Flat Roof

- + External Soffit + Internal Ceiling
- O Pitched Roof


DETAIL VIEW

FTV



CLOSE VIEW

- Prefabrication Simplicity
- Flush design
- BIM support



TRIMOTERM

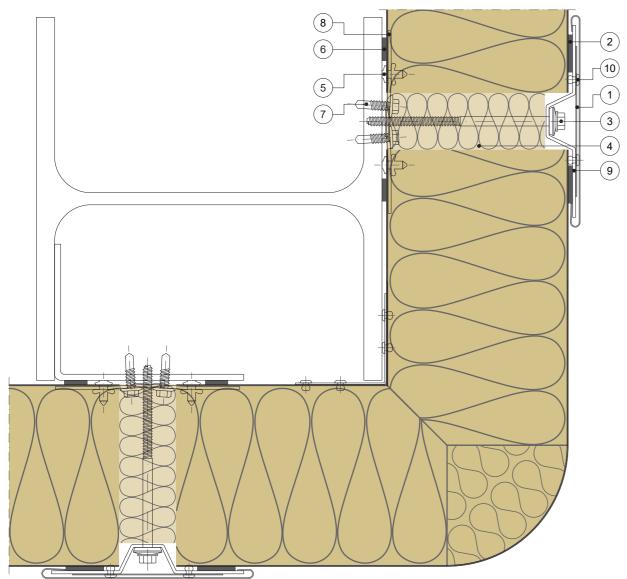
FUNCTION

- O FIRE fire-resistant system
- O FOOGIENE food & hygiene system
- O BASE backing-wall system

APPLICATION

- External Facade + External Soffit
- O Internal Wall
- + Internal Ceiling
- O Flat Roof
- O Pitched Roof

HORIZONTAL CUT



NOTE

Rounded corner can be produced only when the outside steel sheet profile is microlined.

POS.	ELEMENTS	SCALE: M 1:2.5
1	Joint flashing	
2	Self adhesive sealing tape EPDM	
3	Fixing screw	
4	Thermal insulation	
5	Bulb tite rivet	
6	Self adhesive sealing tape PE	
7	Fixing screw	
8	Fixing element	
9	Fixing profile	
10	Blind rivet	

HORIZONTAL INSTALLATION

TRIMOTERM

TRIMOTERM

FUNCTION

- O FIRE fire-resistant system
- O FOOGIENE food & hygiene system
- O BASE backing-wall system


APPLICATION

O Flat Roof

- External Facade + External Soffit
- + Internal Ceiling O Internal Wall
 - O Pitched Roof

DETAIL VIEW

FTV



CLOSE VIEW

- Prefabrication Simplicity
- Flush design
- BIM support



TRIMOTERM FTV

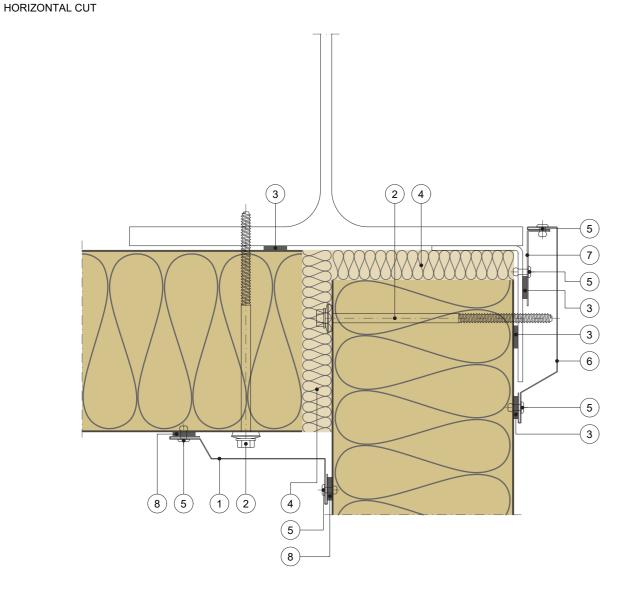
FUNCTION

- O FIRE fire-resistant system
- FOOGIENE food & hygiene system
- O BASE backing-wall system

APPLICATION

- External Facade + External Soffit
- O Internal Wall
- + Internal Ceiling
- O Flat Roof O Pitched Roof

.._..



POS.	ELEMENTS	
1	Corner flashing	SCALE: M 1:2.5
2	Fixing screw	
3	Self adhesive sealing tape PE	
4	Thermal insulation	
5	Blind rivet	
6	Internal flashing	
7	Internal flashing support	
8	Self adhesive sealing tape EPDM	

HORIZONTAL INSTALLATION

TRIMOTERM

TRIMOTERM

FUNCTION

O FIRE - fire-resistant system

○ FOOGIENE - food & hygiene system

O BASE - backing-wall system

APPLICATION

O Flat Roof

- External Facade + External Soffit
- O Internal Wall + Internal Ceiling
 - O Pitched Roof

DETAIL VIEW


FTV



CLOSE VIEW

ADVANTAGES

- Fire safety
- Span distance
- Fast installation
- Tolerances flexibility
- Prefabrication
- Simplicity
- BIM support



INTERNAL CORNER

Trimo Group holds full copyrights on the information and details provided on this media, therefore any unauthorized reproduction and distribution is strictly prohibited.

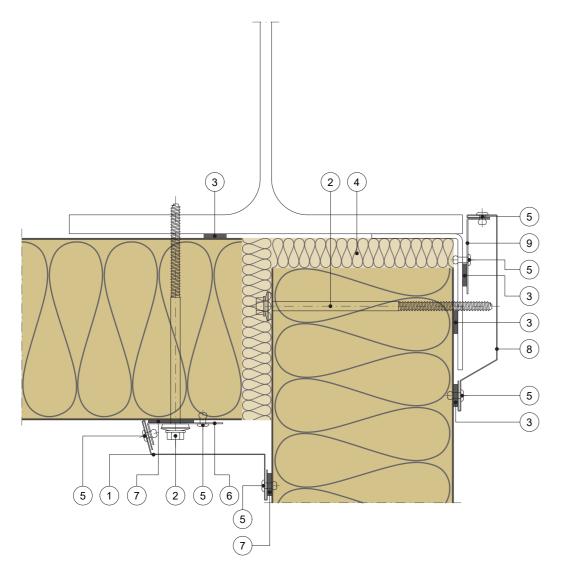
FUNCTION

- O FIRE fire-resistant system
- O FOOGIENE food & hygiene system
- O BASE backing-wall system

APPLICATION

- External Facade
 - + External Soffit
- O Internal Wall
- + Internal Ceiling
- O Flat Roof
- O Pitched Roof

HORIZONTAL CUT



POS.	ELEMENTS	SCALE: M 1:2.5
1	Corner flashing	
2	Fixing screw	
3	Self adhesive sealing tape PE	
4	Thermal insulation	
5	Blind rivet	
6	Flashing support	
7	Self adhesive sealing tape EPDM	
8	Internal flashing	
9	Internal flashing support	

Trimo Group holds full copyrights on the information and details provided on this media, therefore any unauthorized reproduction and distribution is strictly prohibited.

TRIMOTERM

HORIZONTAL INSTALLATION

TRIMOTERM

FUNCTION

- O FIRE fire-resistant system
- O FOOGIENE food & hygiene system
- O BASE backing-wall system

APPLICATION

O Internal Wall

O Flat Roof

External Facade

DETAIL: TE-H-05.02

- + External Soffit
- + Internal Ceiling
- O Pitched Roof

DETAIL VIEW

FTV



CLOSE VIEW

- Fire safety Span distance
- Tolerances flexibility
- Prefabrication
- Simplicity
- BIM support



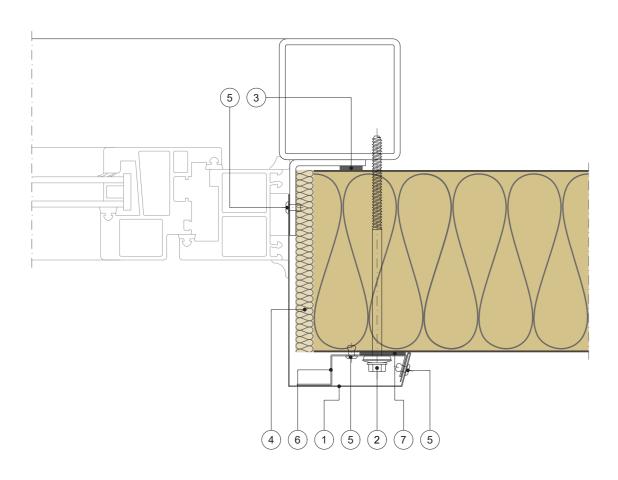
FUNCTION

- O FIRE fire-resistant system
- O FOOGIENE food & hygiene system
- O BASE backing-wall system

APPLICATION

- External Facade
 - + External Soffit
- O Internal Wall
- + Internal Ceiling
- O Flat Roof O Pitched Roof

HORIZONTAL CUT



POS.	ELEMENT	SCALE: M 1:2.5
1	Jamb flashing	
2	Fixing screw	
3	Self adhesive sealing tape PE	
4	Thermal insulation	
5	Blind rivet	
6	Flashing support	
 7	Self adhesive sealing tape EPDM	

TRIMOTERM

HORIZONTAL INSTALLATION

TRIMOTERM FTV

FUNCTION

- O FIRE fire-resistant system
- O FOOGIENE food & hygiene system
- O BASE backing-wall system

APPLICATION

O Flat Roof

O Internal Wall

External Facade + External Soffit

DETAIL: TE-H-06.02

- + Internal Ceiling
 - O Pitched Roof

DETAIL VIEW



CLOSE VIEW

ADVANTAGES

- Fire safety
- Tolerances flexibility
- Prefabrication
- Simplicity
- BIM support

WINDOW



Trimo Group holds full copyrights on the information and details provided on this media, therefore any unauthorized reproduction and distribution is strictly prohibited.

TRIMOTERM

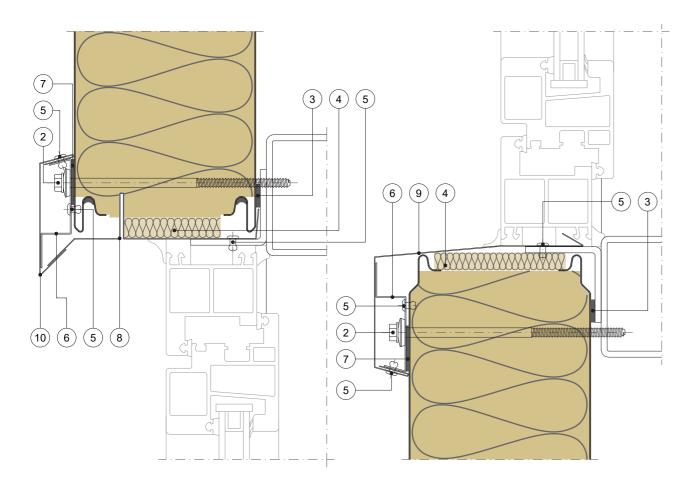
FUNCTION

- O FIRE fire-resistant system
- O FOOGIENE food & hygiene system
- O BASE backing-wall system

APPLICATION

- External Facade
 - + External Soffit
- O Internal Wall
- + Internal Ceiling
- O Flat Roof
- O Pitched Roof

VERTICAL CUT



POS.	ELEMENT	SCALE: M 1:2.5
2	Fixing screw	
3	Self adhesive sealing tape PE	
4	Thermal insulation	
5	Blind rivet	
6	Flashing support	
7	Self adhesive sealing tape EPDM	
8	Window head drip flashing	
9	Window sill drip flashing	
10	Drip flashing mask	

Trimo Group holds full copyrights on the information and details provided on this media, therefore any unauthorized reproduction and distribution is strictly prohibited.

HORIZONTAL INSTALLATION

TRIMOTERM

TRIMOTERM

FUNCTION

O FIRE - fire-resistant system

O FOOGIENE - food & hygiene system

O BASE - backing-wall system


APPLICATION

O Flat Roof

- External Facade
- + External Soffit
- + Internal Ceiling O Internal Wall
 - O Pitched Roof

DETAIL VIEW


FTV



CLOSE VIEW

ADVANTAGES

- Fire safety
- Tolerances flexibility
- Prefabrication
- Simplicity
- BIM support



WINDOW

TRIMOTERM FTV

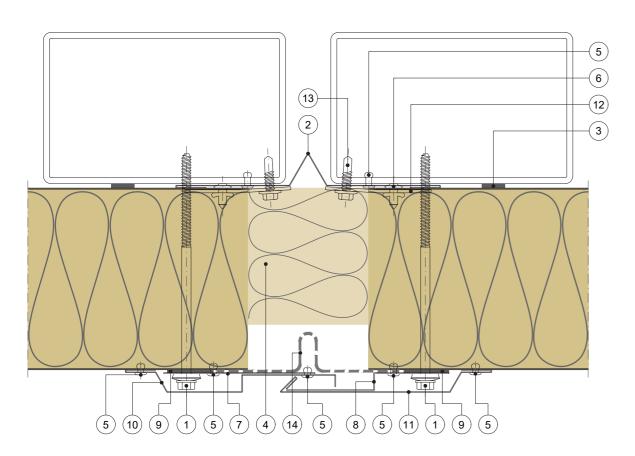
FUNCTION

- O FIRE fire-resistant system
- O FOOGIENE food & hygiene system
- O BASE backing-wall system

APPLICATION

- External Facade + External Soffit
- O Internal Wall
- + Internal Ceiling
- O Flat Roof
- O Pitched Roof

HORIZONTAL CUT



POS.	ELEMENTS	SCALE: M 1:2.5
1	Fixing screw	
2	Dilatation flashing - internal	
3	Self adhesive sealing tape PE	
4	Thermal insulation	
5	Blind rivet	
6	Bulb tite rivet	
7	Flashing support A	
8	Flashing support B	
9	Self adhesive sealing tape EPDM	
10	Dilatation flashing - external A	
11	Dilatation flashing - external B	
12	Fixing element	
13	Fixing screw	
14	Vapour permable EPDM foil	

Trimo Group holds full copyrights on the information and details provided on this media, therefore any unauthorized reproduction and distribution is strictly prohibited.

HORIZONTAL INSTALLATION

TRIMOTERM

TRIMOTERM

FUNCTION

O FIRE - fire-resistant system

O FOOGIENE - food & hygiene system

O BASE - backing-wall system

APPLICATION

O Flat Roof

- External Facade + External Soffit
- + Internal Ceiling O Internal Wall
 - O Pitched Roof

DETAIL VIEW

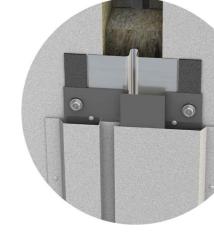
FTV



CLOSE VIEW

Spa	distance
Fac	netallation

- Tolerances flexibility
- Prefabrication
- Simplicity
- BIM support



TRIMOTERM FTV

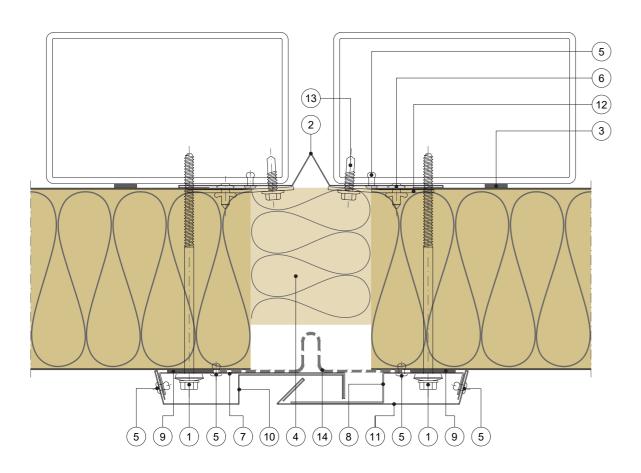
FUNCTION

- FIRE fire-resistant system
- FOOGIENE food & hygiene system
- O BASE backing-wall system

APPLICATION

- External Facade + External Soffit
- O Internal Wall
- + Internal Ceiling
- O Flat Roof
- O Pitched Roof

HORIZONTAL CUT



POS.	ELEMENTS	SCALE: M 1:2.5
1	Fixing screw	
2	Dilatation flashing - internal	
3	Self adhesive sealing tape PE	
4	Thermal insulation	
5	Blind rivet	
6	Bulb tite rivet	
7	Flashing support A	
8	Flashing support B	
9	Self adhesive sealing tape EPDM	
10	Dilatation flashing - external A	
11	Dilatation flashing - external B	
12	Fixing element	
13	Fixing screw	
14	Vapour permable EPDM foil	

TRIMOTERM

HORIZONTAL INSTALLATION

TRIMOTERM

FUNCTION

- FIRE fire-resistant system
- O FOOGIENE food & hygiene system
- O BASE backing-wall system

APPLICATION

O Flat Roof

External Facade + External Soffit

DETAIL: TE-H-09.02

- O Internal Wall + Internal Ceiling
 - O Pitched Roof

DETAIL VIEW

FTV



CLOSE VIEW

ADVANTAGES

- Span distance
- Tolerances flexibility
- Prefabrication
- Simplicity
- BIM support



DILATATION

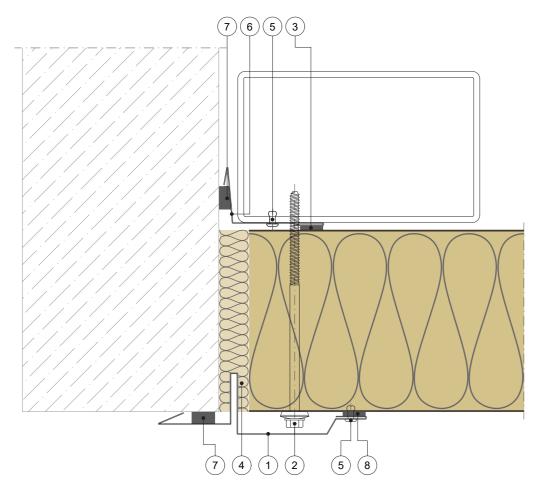
Trimo Group holds full copyrights on the information and details provided on this media, therefore any unauthorized reproduction and distribution is strictly prohibited.

TRIMOTERM

O BASE - backing-wall system

APPLICATION

FTV



ELEMENTS	
Joint flashing	SCALE: M 1:2.5
Fixing screw	
Self adhesive sealing tape PE	
Thermal insulation	
Blind rivet	
Internal flashing	
Self adhesive pre compressed sealing tape	
Self adhesive sealing tape EPDM	
	Joint flashing Fixing screw Self adhesive sealing tape PE Thermal insulation Blind rivet Internal flashing Self adhesive pre compressed sealing tape

TRIMOTERM

HORIZONTAL INSTALLATION

TRIMOTERM

FUNCTION

O FIRE - fire-resistant system

O FOOGIENE - food & hygiene system

O BASE - backing-wall system

APPLICATION

O Internal Wall

O Flat Roof

External Facade + External Soffit

DETAIL: TE-H-11.01

+ Internal Ceiling

O Pitched Roof

FTV

DETAIL VIEW



CLOSE VIEW

ADVANTAGES

•	Fire safety


Span distance

Fast installation

Tolerances flexibility Prefabrication

Simplicity

BIM support



TRIMOTERM FTV

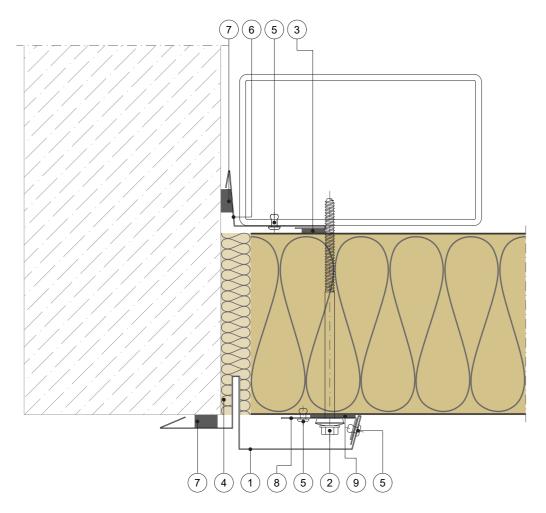
FUNCTION

- O FIRE fire-resistant system
- O FOOGIENE food & hygiene system
- O BASE backing-wall system

APPLICATION

- External Facade
- + External Soffit
- O Internal Wall
- + Internal Ceiling
- O Flat Roof
- O Pitched Roof

HORIZONTAL CUT



POS.	ELEMENTS	SCALE: M 1:2.5
1	Joint flashing	
2	Fixing screw	
3	Self adhesive sealing tape PE	
4	Thermal insulation	
5	Blind rivet	
6	Internal flashing	
7	Self adhesive pre compressed sealing tape	
8	Flashing support	
9	Self adhesive sealing tape EPDM	

TRIMOTERM

HORIZONTAL INSTALLATION

FTV

DETAIL VIEW

FUNCTION

- O FIRE fire-resistant system
- O FOOGIENE food & hygiene system
- O BASE backing-wall system

APPLICATION

O Internal Wall

O Flat Roof

- External Facade + External Soffit
 - + Internal Ceiling
 - O Pitched Roof

TRIMOTERM




CLOSE VIEW

ADVANTAGES

- Fire safety
- Span distance
- Tolerances flexibility

OTHER SYSTEM CONNECTION

- Prefabrication
- BIM support



TRIMOTERM

VERTICAL INSTALLATION

TRIMOTERM

FUNCTION O FIRE - fire-resistant system O FOOGIENE - food & hygiene system

○ BASE - backing-wall system

APPLICATION

External Facade

+ External Soffit

O Internal Wall

+ Internal Ceiling

O Flat Roof

O Pitched Roof

FTV

CAD download centre

BIM download centre

TE-V-01 JOINT TE-V-02 BASE


TE-V-03 PARAPET

TE-V-04 EXTERNAL CORNER
TE-V-05 INTERNAL CORNER

TE-V-06 WINDOW

TE-V-09 DILATATION

TE-V-11 OTHER SYSTEM CONNECTION



HORIZONTAL CUT

TRIMOTERM

DETAIL: TE-V-01.01

FUNCTION

O FIRE - fire-resistant system

O FOOGIENE - food & hygiene system

O BASE - backing-wall system

APPLICATION

External Facade + External Soffit

O Internal Wall

+ Internal Ceiling

O Flat Roof O Pitched Roof

FTV

FUNCTION

O FIRE - fire-resistant system

O FOOGIENE - food & hygiene system

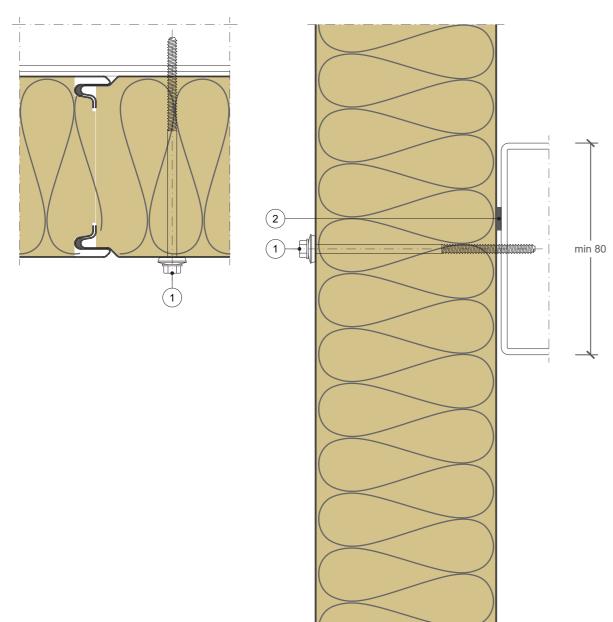
O BASE - backing-wall system

APPLICATION

External Facade + External Soffit

O Internal Wall

VERTICAL CUT



POS.	ELEMENT	SCALE: M 1:2.5
1	Fixing screw	
2	Self adhesive sealing tape PE	

TRIMOTERM

VERTICAL INSTALLATION

TRIMOTERM

O Flat Roof

DETAIL: TE-V-01.01

+ Internal Ceiling

O Pitched Roof

DETAIL VIEW



CLOSE VIEW

ADVANTAGES Fire safety

Snan distance		

Fast installation

Prefabrication

Simplicity

BIM support

JOINT



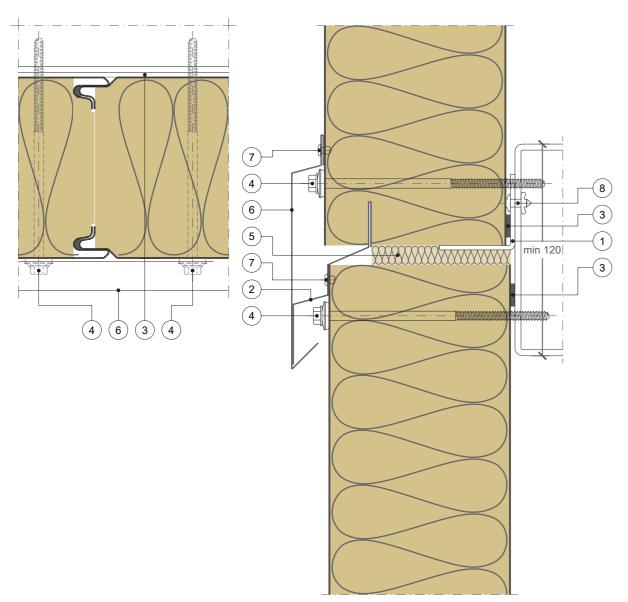
O FIRE - fire-resistant system

+ External Soffit

+ Internal Ceiling

VERTICAL INSTALLATION

TRIMOTERM



POS.	ELEMENT	SCALE: M 1:2.5
1	Panel support profile	
2	Drip flashing	
3	Self adhesive sealing tape PE	
4	Fixing screw	
5	Thermal insulation	
6	Drip flashing mask	
7	Blind rivet	
8	Bulb tite rivet	

VERTICAL INSTALLATION

TRIMOTERM

FUNCTION

O FIRE - fire-resistant system

O FOOGIENE - food & hygiene system

O BASE - backing-wall system

APPLICATION

O Flat Roof

External Facade + External Soffit

+ Internal Ceiling O Internal Wall

O Pitched Roof

DETAIL VIEW

FTV



CLOSE VIEW

ADVANTAGES

• Fire safety

Span distance

Fast installation

Tolerances flexibility

Prefabrication

Simplicity

JOINT

BIM support



APPLICATION

VERTICAL INSTALLATION

TRIMOTERM FTV

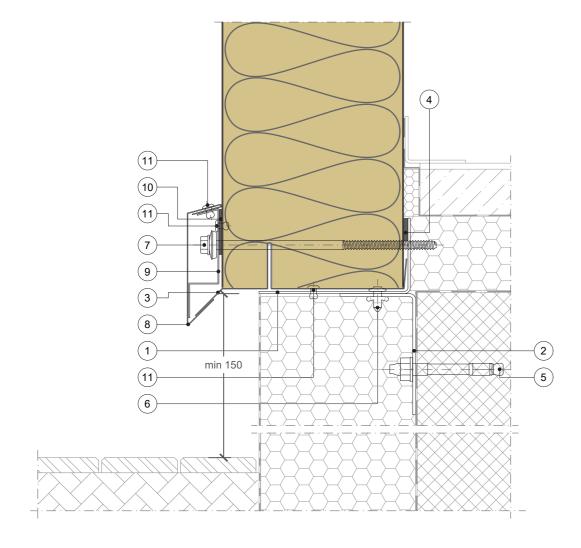
FUNCTION

- O FIRE fire-resistant system
- O FOOGIENE food & hygiene system
- O BASE backing-wall system

APPLICATION

- External Facade + External Soffit
- O Internal Wall
- + Internal Ceiling
- O Flat Roof O Pitched Roof

VERTICAL CUT



POS.	ELEMENT	SCALE: M 1:2.5
1	Panel support profile	
2	Fixing profile	
3	Drip flashing	
4	Self adhesive sealing tape PE	
5	Anchor bolt	
6	Bulb tite rivet	
7	Fixing screw	
8	Drip flashing mask	
9	Drip flashing mask support	
10	Self adhesive sealing tape EPDM	
11	Blind rivet	

VERTICAL INSTALLATION

FUNCTION

O FIRE - fire-resistant system


O BASE - backing-wall system

- External Facade + External Soffit
- O FOOGIENE food & hygiene system O Internal Wall
- + Internal Ceiling O Flat Roof
 - O Pitched Roof

TRIMOTERM FTV

TRIMOTERM

DETAIL VIEW



CLOSE VIEW

ADVANTAGES

- Prefabrication
- Simplicity
- BIM support



Fire safety

- Tolerances flexibility

BASE



TRIMOTERM FTV

FUNCTION

- O FIRE fire-resistant system
- O FOOGIENE food & hygiene system
- O BASE backing-wall system

APPLICATION

- External Facade + External Soffit
- O Internal Wall
- + Internal Ceiling
- O Flat Roof
- O Pitched Roof

VERTICAL CUT (6) (3) (6) (6) (3)

ELEMENT	SCALE: M 1:2.5
Parapet cap	
Fixing screw	
Self adhesive sealing tape PE	
Parapet cap support profile	
Blind rivet	
Fixing screw	
	Parapet cap Fixing screw Self adhesive sealing tape PE Parapet cap support profile Blind rivet

Trimo Group holds full copyrights on the information and details provided on this media, therefore any unauthorized reproduction and distribution is strictly prohibited.

VERTICAL INSTALLATION

TRIMOTERM

TRIMOTERM

FUNCTION

- O FIRE fire-resistant system
- O FOOGIENE food & hygiene system
- O BASE backing-wall system


APPLICATION

O Flat Roof

- External Facade + External Soffit
- + Internal Ceiling O Internal Wall
 - O Pitched Roof

DETAIL VIEW

FTV



CLOSE VIEW

- Fire safety
- Tolerances flexibility
- Prefabrication
- Simplicity
- BIM support



TRIMOTERM

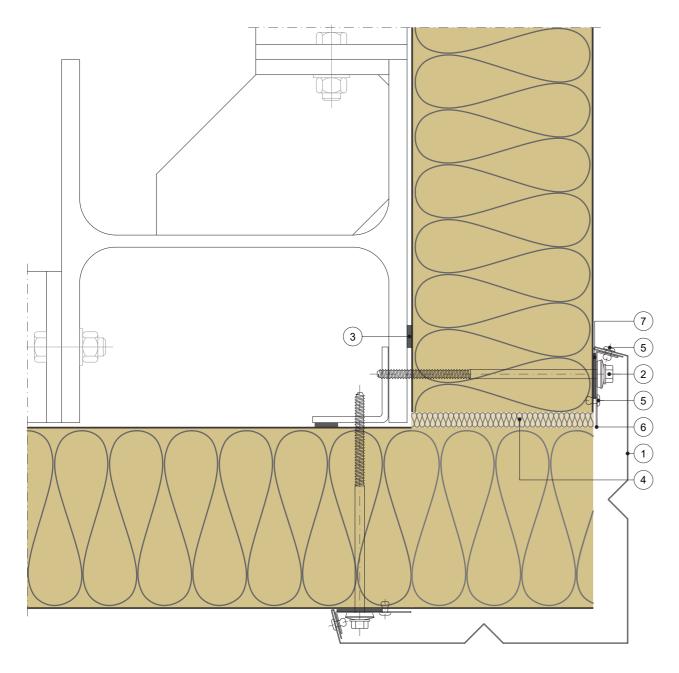
FUNCTION

- O FIRE fire-resistant system
- O FOOGIENE food & hygiene system
- O BASE backing-wall system

APPLICATION

- External Facade + External Soffit
- O Internal Wall
- + Internal Ceiling
- O Flat Roof
- O Pitched Roof

HORIZONTAL CUT



POS.	ELEMENT	SCALE: M 1:2.5
1	Corner flashing	
2	Fixing screw	
3	Self adhesive sealing tape PE	
4	Thermal insulation	
5	Blind rivet	
6	Flashing support	
7	Self adhesive sealing tape EPDM	

VERTICAL INSTALLATION

TRIMOTERM

FUNCTION

- O FIRE fire-resistant system
- O FOOGIENE food & hygiene system
- O BASE backing-wall system

APPLICATION

O Flat Roof

- External Facade + External Soffit
- + Internal Ceiling O Internal Wall
 - O Pitched Roof

DETAIL VIEW

FTV



CLOSE VIEW

ADVANTAGES

- Fire safety
- Tolerances flexibility

EXTERNAL CORNER

- Prefabrication
- Simplicity
- BIM support



TRIMOTERM FTV

FUNCTION

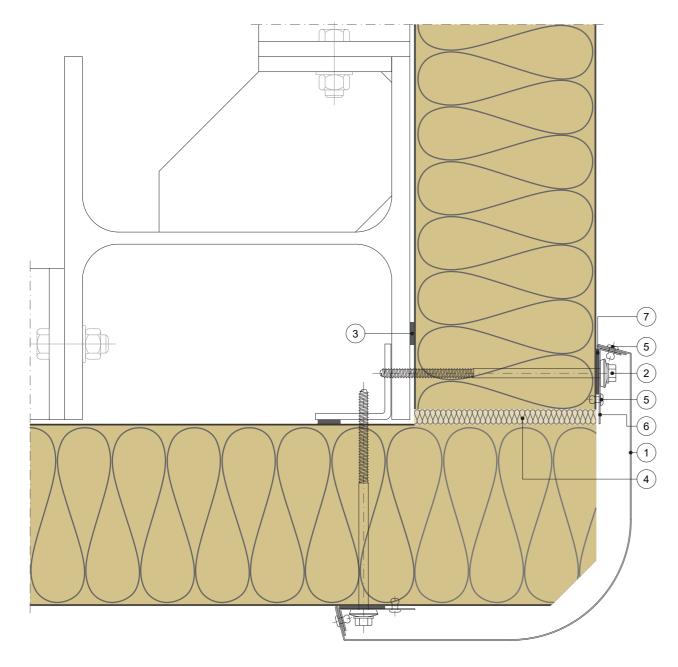
- O FIRE fire-resistant system
- O FOOGIENE food & hygiene system
- O BASE backing-wall system

APPLICATION

- External Facade + External Soffit
- O Internal Wall
- + Internal Ceiling
- O Flat Roof

O Pitched Roof

HORIZONTAL CUT



POS.	ELEMENT	SCALE: M 1:2.5
1	Corner flashing	
2	Fixing screw	
3	Self adhesive sealing tape PE	
4	Thermal insulation	
5	Blind rivet	
6	Flashing support	
7	Self adhesive sealing tape EPDM	

VERTICAL INSTALLATION

TRIMOTERM

TRIMOTERM

FUNCTION

O FIRE - fire-resistant system

O FOOGIENE - food & hygiene system

O BASE - backing-wall system

APPLICATION


O Flat Roof

O Internal Wall

- External Facade + External Soffit
 - + Internal Ceiling
 - O Pitched Roof


DETAIL VIEW

FTV



CLOSE VIEW

- Fire safety
- Tolerances flexibility
- Prefabrication
- Simplicity
- BIM support



+ External Soffit

+ Internal Ceiling

VERTICAL INSTALLATION

TRIMOTERM

FUNCTION

- O FIRE fire-resistant system
- O FOOGIENE food & hygiene system
- O BASE backing-wall system

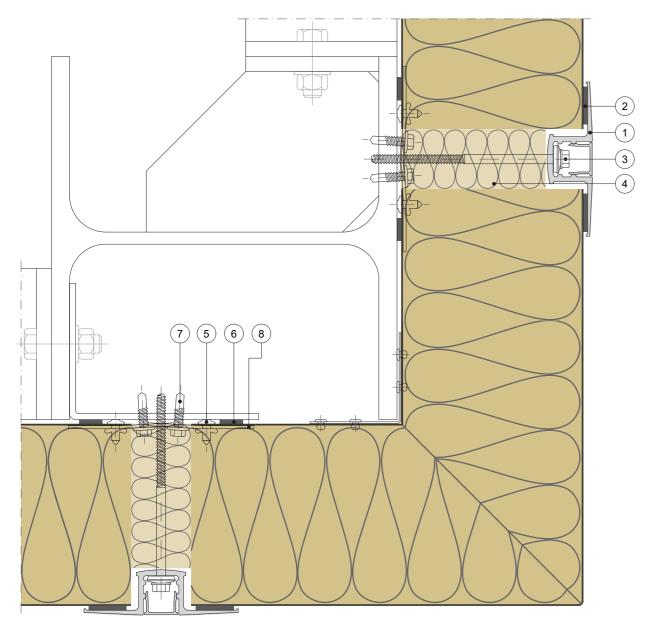
APPLICATION

- External Facade
- O Internal Wall

- O Flat Roof

O Pitched Roof

HORIZONTAL CUT



POS.	ELEMENT	SCALE: M 1:2.5
1	HF102 aluminium fixing profile	
2	Self adhesive sealing tape EPDM	
3	Fixing screw	
4	Thermal insulation	
5	Bulb tite rivet	
6	Self adhesive sealing tape PE	
7	Fixing screw	
8	Fixing element	

VERTICAL INSTALLATION

TRIMOTERM

TRIMOTERM

FUNCTION

O FIRE - fire-resistant system

O FOOGIENE - food & hygiene system

O BASE - backing-wall system

APPLICATION


O Flat Roof

O Internal Wall

- External Facade + External Soffit
 - + Internal Ceiling
 - O Pitched Roof

DETAIL VIEW

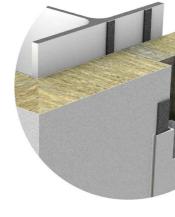
FTV



CLOSE VIEW

	•	Fast	ınsı	all	at	10	n
--	---	------	------	-----	----	----	---

- Tolerances flexibility
- Prefabrication
- Simplicity
- Flush design
- BIM support



TRIMOTERM

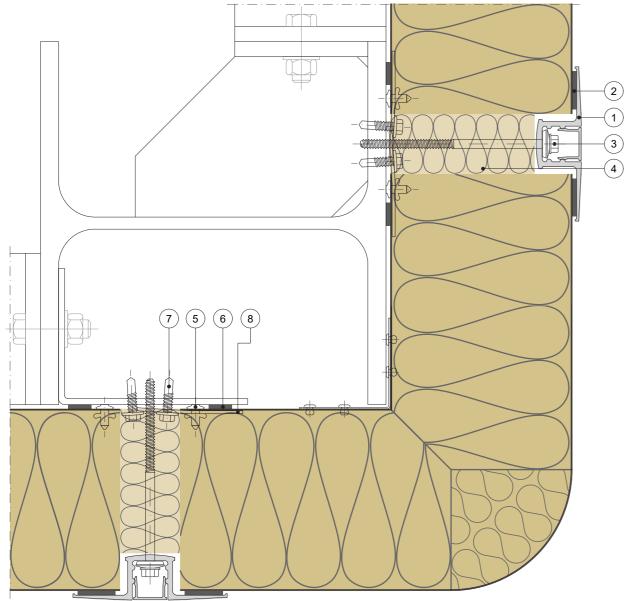
FUNCTION

- O FIRE fire-resistant system
- O FOOGIENE food & hygiene system
- O BASE backing-wall system

APPLICATION

- External Facade + External Soffit
- O Internal Wall
- + Internal Ceiling
- O Flat Roof O Pitched Roof

HORIZONTAL CUT



NOTE

Rounded corner can be produced only when the outside steel sheet profile is microlined.

POS.	ELEMENT	SCALE: M 1:2.5
1	HF102 aluminium fixing profile	
2	Self adhesive sealing tape EPDM	
3	Fixing screw	
4	Thermal insulation	
5	Bulb tite rivet	
6	Self adhesive sealing tape PE	
7	Fixing screw	
8	Fixing element	

Trimo Group holds full copyrights on the information and details provided on this media, therefore any unauthorized reproduction and distribution is strictly prohibited.

VERTICAL INSTALLATION

TRIMOTERM

TRIMOTERM

FUNCTION

O FIRE - fire-resistant system

O FOOGIENE - food & hygiene system

O BASE - backing-wall system


APPLICATION

O Flat Roof

- External Facade O Internal Wall
- + External Soffit
- + Internal Ceiling
- O Pitched Roof

DETAIL VIEW


FTV



CLOSE VIEW

ADVANTAGES

- Fast installation
- Tolerances flexibility
- Prefabrication
- Simplicity
- Flush design
- BIM support



EXTERNAL CORNER

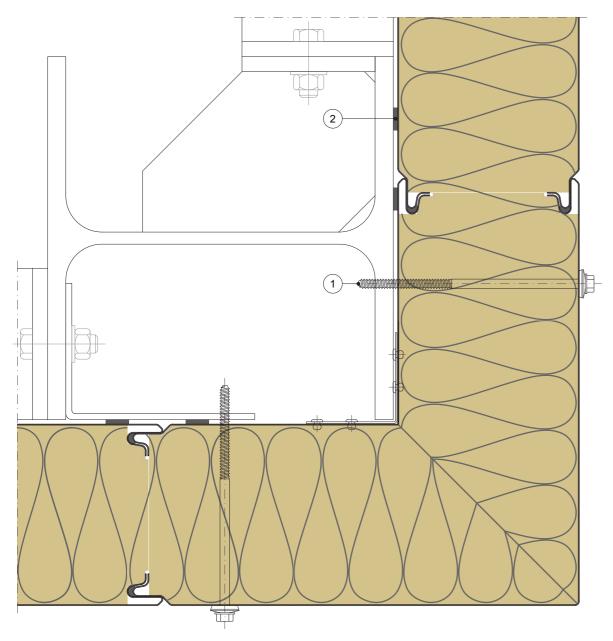
TRIMOTERM

- O FIRE fire-resistant system
- O FOOGIENE food & hygiene system
- O BASE backing-wall system

APPLICATION

- External Facade + External Soffit
- + Internal Ceiling O Internal Wall
- O Flat Roof
 - O Pitched Roof

HORIZONTAL CUT



NOTE

- External corner detail demands envelope ending with a cut element.
- It is available up to 150mm thickness and 6m length.
- Adjustable substructure is required for optimal installation

POS.	ELEMENT	SCALE: M 1:2.5
1	Fixing screw	
2	Self adhesive sealing tape PE	

EXTERNAL CORNER

Trimo Group holds full copyrights on the information and details provided on this media, therefore any unauthorized reproduction and distribution is strictly prohibited.

VERTICAL INSTALLATION

TRIMOTERM

TRIMOTERM

FUNCTION

O FIRE - fire-resistant system

- O FOOGIENE food & hygiene system
- O BASE backing-wall system

APPLICATION

O Internal Wall

- External Facade + External Soffit
 - + Internal Ceiling
 - O Pitched Roof

O Flat Roof


DETAIL VIEW

FTV



CLOSE VIEW

- Fire safety
- Fast installation
- Prefabrication
- Simplicity
- BIM support



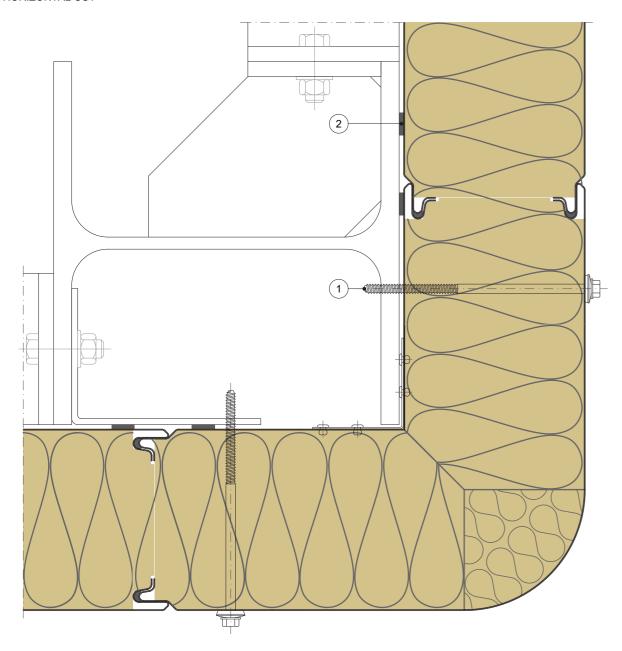
TRIMOTERM

- O FIRE fire-resistant system
- O FOOGIENE food & hygiene system
- O BASE backing-wall system

APPLICATION

- External Facade + External Soffit
- + Internal Ceiling O Internal Wall
- O Flat Roof
- O Pitched Roof

HORIZONTAL CUT



NOTE

- Rounded corner can be produced only when the outside steel sheet profile is microlined.
- External corner detail demands envelope ending with a cut element.
- It is available up to 150mm thickness and 6m length.
- Adjustable substructure is required for optimal installation

POS.	ELEMENT	SCALE: M 1:2.
1	Fixing screw	
2	Self adhesive sealing tape PE	

EXTERNAL CORNER

Trimo Group holds full copyrights on the information and details provided on this media, therefore any unauthorized reproduction and distribution is strictly prohibited.

VERTICAL INSTALLATION

TRIMOTERM

TRIMOTERM

FUNCTION

O FIRE - fire-resistant system

O FOOGIENE - food & hygiene system

O BASE - backing-wall system

APPLICATION

External Facade

O Flat Roof

- + External Soffit + Internal Ceiling
- O Internal Wall
 - O Pitched Roof

DETAIL VIEW

FTV



CLOSE VIEW

- Fire safety
- Fast installation
- Prefabrication
- Simplicity
- BIM support



TRIMOTERM FTV

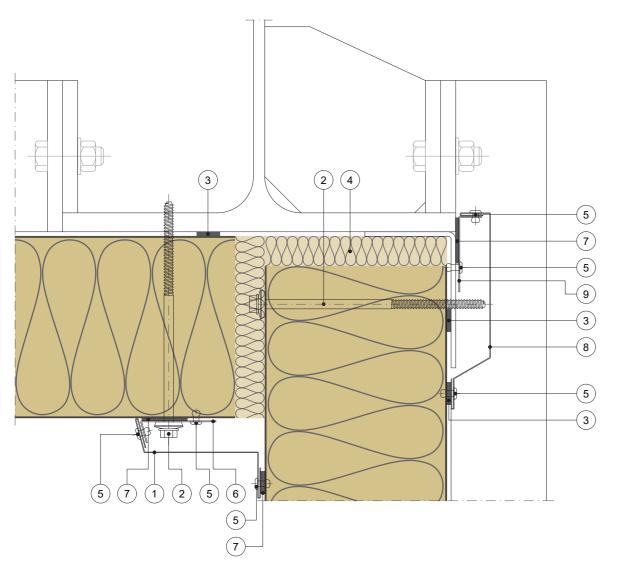
FUNCTION

- O FIRE fire-resistant system
- O FOOGIENE food & hygiene system
- O BASE backing-wall system

APPLICATION

- External Facade
 - + External Soffit
- O Internal Wall
- + Internal Ceiling
- O Flat Roof
- O Pitched Roof

HORIZONTAL CUT



POS.	ELEMENT	SCALE: M 1:2.5
1	Corner flashing	
2	Fixing screw	
3	Self adhesive sealing tape PE	
4	Thermal insulation	
5	Blind rivet	
6	Flashing support	
7	Self adhesive sealing tape EPDM	
8	Internal flashing	
9	Internal flashing support	
		·

TRIMOTERM

VERTICAL INSTALLATION

TRIMOTERM

FUNCTION

- O FIRE fire-resistant system
- O FOOGIENE food & hygiene system
- O BASE backing-wall system

APPLICATION

O Internal Wall

O Flat Roof

External Facade + External Soffit

DETAIL: TE-V-05.01

- + Internal Ceiling
 - O Pitched Roof

DETAIL VIEW

FTV



CLOSE VIEW

ADVANTAGES

INTERNAL CORNER

- Prefabrication
- Simplicity



Fire safety

- Span distance
- Tolerances flexibility
- BIM support



TRIMOTERM

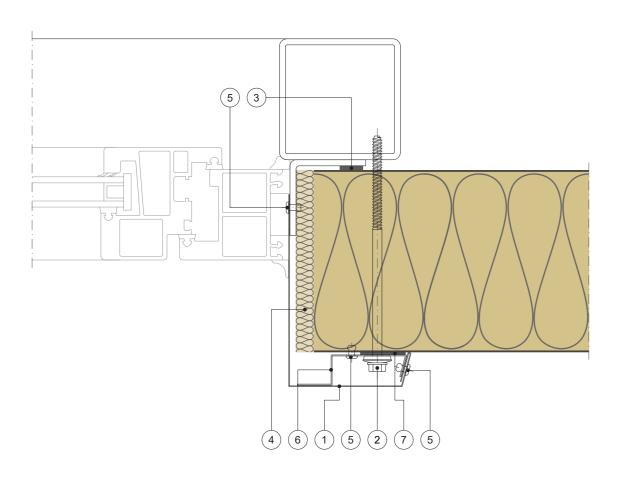
FUNCTION

- O FIRE fire-resistant system
- O FOOGIENE food & hygiene system
- O BASE backing-wall system

APPLICATION

- External Facade + External Soffit
- O Internal Wall
- + Internal Ceiling
- O Flat Roof
- O Pitched Roof

HORIZONTAL CUT



POS.	ELEMENT	SCALE: M 1:2.5
1	Jamb flashing	
2	Fixing screw	
3	Self adhesive sealing tape PE	
4	Thermal insulation	
5	Blind rivet	
6	Flashing support	
7	Self adhesive sealing tape EPDM	
7	Self adhesive sealing tape EPDM	

Trimo Group holds full copyrights on the information and details provided on this media, therefore any unauthorized reproduction and distribution is strictly prohibited.

VERTICAL INSTALLATION

TRIMOTERM

TRIMOTERM

FUNCTION

O FIRE - fire-resistant system

O FOOGIENE - food & hygiene system

O BASE - backing-wall system

APPLICATION

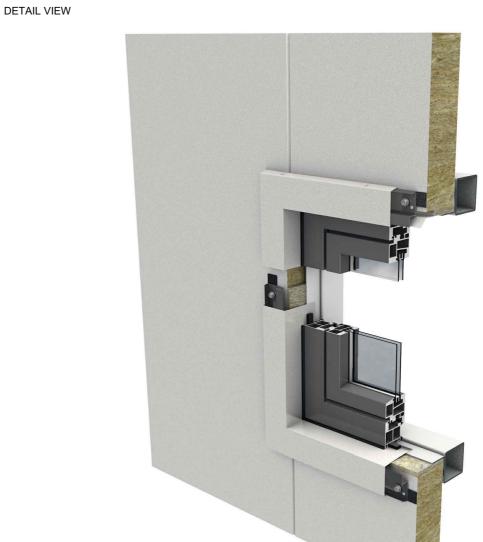
O Flat Roof

External Facade + External Soffit

+ Internal Ceiling O Internal Wall

O Pitched Roof

FTV



CLOSE VIEW

ADVANTAGES

•	Н	ır	е	sa	te

Prefabrication

Simplicity

BIM support



Tolerances flexibility

TRIMOTERM

O BASE - backing-wall system

O Internal Wall

APPLICATION

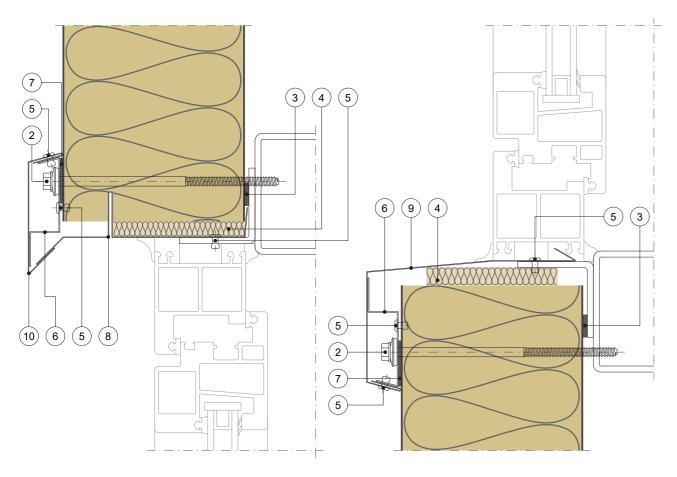
External Facade + External Soffit

+ Internal Ceiling

O Flat Roof O Pitched Roof

VERTICAL CUT

FTV



POS.	ELEMENT	SCALE: M 1:2.5
2	Fixing screw	
3	Self adhesive sealing tape PE	
4	Thermal insulation	
5	Blind rivet	
6	Flashing support	
7	Self adhesive sealing tape EPDM	
8	Window head drip flashing	
9	Window sill drip flashing	
10	Drip flashing mask	

TRIMOTERM

VERTICAL INSTALLATION

TRIMOTERM

FUNCTION

O FIRE - fire-resistant system

O FOOGIENE - food & hygiene system

O BASE - backing-wall system O Flat Roof

APPLICATION

External Facade + External Soffit

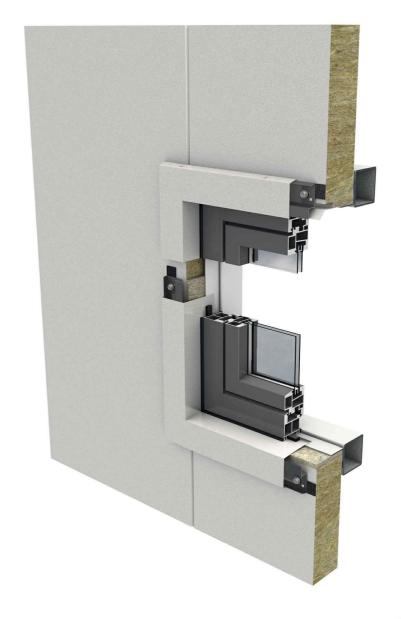
DETAIL: TE-V-06.01

+ Internal Ceiling O Internal Wall

O Pitched Roof

DETAIL VIEW

FTV



CLOSE VIEW

ADVANTAGES

Fire safety


Tolerances flexibility

Prefabrication

Simplicity

BIM support

WINDOW



TRIMOTERM FTV

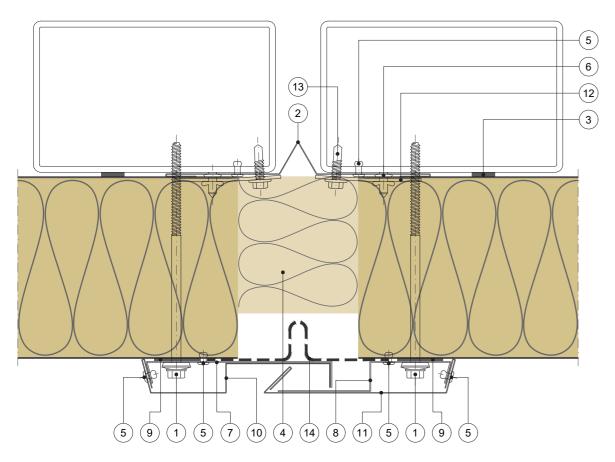
FUNCTION

- O FIRE fire-resistant system
- O FOOGIENE food & hygiene system
- O BASE backing-wall system

APPLICATION

- External Facade + External Soffit
- O Internal Wall
- + Internal Ceiling
- O Flat Roof
- O Pitched Roof

HORIZONTAL CUT



POS.	ELEMENT	SCALE: M 1:2.5
1	Fixing screw	
2	Dilatation flashing - internal	
3	Self adhesive sealing tape PE	
4	Thermal insulation	
5	Blind rivet	
6	Bulb tite rivet	
7	Flashing support A	
8	Flashing support B	
9	Self adhesive sealing tape EPDM	
10	Dilatation flashing - external A	
11	Dilatation flashing - external B	
12	Fixing element	
13	Fixing screw	
14	Butyl tape on the aluminium foil	

VERTICAL INSTALLATION

TRIMOTERM

TRIMOTERM

FUNCTION

O FIRE - fire-resistant system

O FOOGIENE - food & hygiene system

O BASE - backing-wall system


APPLICATION

O Flat Roof

- External Facade + External Soffit
- + Internal Ceiling O Internal Wall
 - O Pitched Roof

DETAIL VIEW

FTV



CLOSE VIEW

ADVANTAGES

- Span distance
- Tolerances flexibility

DILATATION

- Prefabrication
- Simplicity
- BIM support



TRIMOTERM FTV

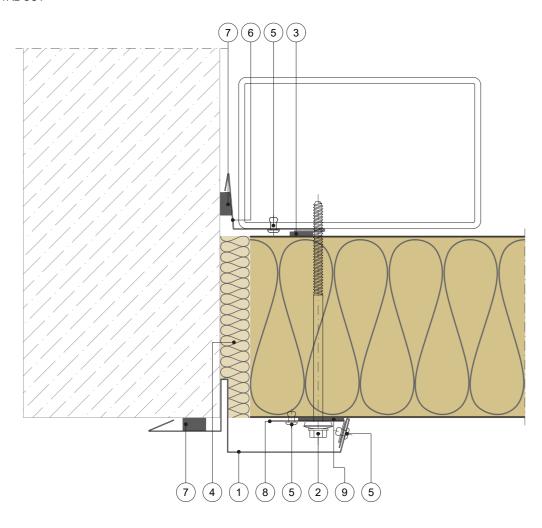
FUNCTION

- O FIRE fire-resistant system
- O FOOGIENE food & hygiene system
- O BASE backing-wall system

APPLICATION

- External Facade + External Soffit
- O Internal Wall
- + Internal Ceiling
- O Flat Roof
- O Pitched Roof

HORIZONTAL CUT



POS.	ELEMENT	SCALE: M 1:2.5
1	Joint flashing	
2	Fixing screw	
3	Self adhesive sealing tape PE	
4	Thermal insulation	
5	Blind rivet	
6	Internal flashing	
7	Self adhesive pre compressed sealing tape	
8	Flashing support	
9	Self adhesive sealing tape EPDM	

Trimo Group holds full copyrights on the information and details provided on this media, therefore any unauthorized reproduction and distribution is strictly prohibited.

VERTICAL INSTALLATION

TRIMOTERM

TRIMOTERM

FUNCTION

O FIRE - fire-resistant system

O FOOGIENE - food & hygiene system

O BASE - backing-wall system

APPLICATION

O Flat Roof

- External Facade + External Soffit
- O Internal Wall + Internal Ceiling
 - O Pitched Roof

DETAIL VIEW

FTV



CLOSE VIEW

- Fire safety
- Span distance
- Tolerances flexibility
- Prefabrication

